Engineering 9874 Software Design & Specification Final Exam Dr. D. K. Peters April 17, 2006

Instructions: Answer all questions. Write your answers to all questions $\underline{\text{except}}$ question 7 in the space provided on this paper. Write your answer to question 7 in the answer books provided.

This is a closed book test, no textbooks, notes, calculators or other aides are permitted. A formula sheet is provided.

Write your name and student number in the space provided on this sheet. Write your student number <u>only</u> in the space provided on other sheets of this paper. Please ensure that your answer book is clearly identified as indicated on the front cover and that you follow the rules listed there.

If you find a question to be ambiguous or feel that you must make assumptions in order to complete your answer, please clearly state those assumptions on your paper.

Q1	/ 10
Q2	/ 6
Q3	/ 9
Q4	/ 15
Q5	/ 9
Q6	/ 6
Q7	/ 45
Total	/ 100

1. [10 points] In the following table enter "T" (true) or "F" (false), as appropriate, for each statement.

Statement	T/F
A "traditional" software development process is better suited to projects with	
large teams and stable, well defined, requirements.	
In incremental development, the easy use cases should be in the early incre-	
ments.	
Stepwise refinement is another term for incremental development.	
The invariant for a derived class can be weaker than for the base class.	
It is the duty of the calling code to ensure that the pre-conditions for the	
methods being called are true.	
Dynamic aspects of a system design can be represented in class diagrams.	
If done well, UML Diagrams are sufficient for a designer to give to a programmer	
as a complete specification of the system behaviour.	
An Application Framework may include a complete working application.	
Verification will always result in a yes or no answer.	
Exhaustive testing is not possible for realistic systems.	

- 2. [6 points] Give brief definitions of each of the following terms as they were used in this course:
 - a) Object

b) Design Pattern

c) Black-box Testing

3. [9 points]

a) [2 points] What are the essential components of a design pattern description? Why are they essential?

b) [2 points] The LayoutManager in Java AWT is a good example of what pattern? Explain.

c) [5 points] The observer pattern was used frequently in this course. Briefly discuss some of the positive and negative consequences, implementation issues and variations of this pattern.

4. [15 points] In the space below, draw a statechart diagram to describe the behaviour of a simple microwave oven controller. The events that the controller must react to are as follows:

Name	Description	Effect
Add1Sec	User pressed the button labeled	Adds 1 second to the cook time.
	"+1sec" on the oven keypad.	
Add10Sec	User pressed the button labeled	Adds 10 seconds to the cook time.
	" $+10$ sec" on the oven keypad.	
StartStop	User pressed the "Start/Stop" button	Starts cooking if there is a cook time set
	on the oven keypad.	and the oven is not cooking. If the oven
		is cooking it pauses the cooking.
Reset	User pressed the "Reset" button on the	Clears the cook time and stops any
	oven keypad.	cooking.
Power	User pressed the "Power Level" button	Only effective when a cook time is set
	on the oven keypad.	and the oven is not cooking. Causes
		the cook power level to be decreased by
		10%.
Tick	Occurs once per second.	
DoorOpen	The oven door is opened.	The oven should not cook with the door
		open.
DoorClosed	The door is closed.	

The following sequence of events would start the oven cooking for 13 seconds at 80% power, assuming that the door is closed: Add10Sec, Add1Sec, Add1Sec, Add1Sec, Add1Sec, Power, Power, StartStop.

The following outputs are to be controlled:

 $\operatorname{Cook}(pl)$ Causes the oven to cook at power level pl.

Stop Causes the oven to stop cooking.

Display(*val*) Displays the string *val* on the display.

I	A	*			1*	Loan
	-balance:int	1*	Custome -name:Strin	1 *		-principle:int -interestRate:int
				- + borrow	vers *	-term:int
l	<u>А</u> 2	2	+ owner			-accruedInterest:in
			+ 000121		l	1
InvestmentAcc	count	Depos it Account				01
-cashable:Boo	lean 📗				1	···*\
	+dep	osit(amt:int):voi	d		Secu	rity
	——————————————————————————————————————	idraw(amt:int):B	oolean	*	-value:in	t

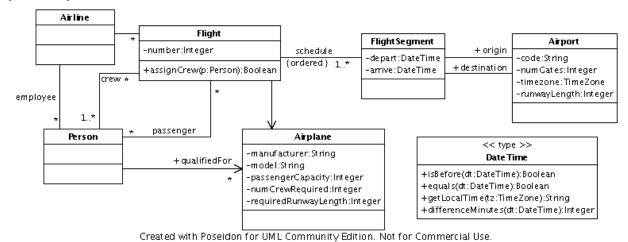
- 5. [9 points] Express the following constraints using OCL, with respect to the above model.
 - a) [2 points] The requirements for the deposit method of a DepositAccount. The account balance must be increased by the deposit amount (amt), which must be positive.

b) [3 points] The requirements for the withdraw method of a DepositAccount. If there are sufficient funds in the account then the balance must be decreased by the withdraw amount (amt), which must be positive, and the returned value is true. If there are insufficient funds then there is no change to the account balance and false is returned.

c) [2 points] All the Securities for a Loan are owned by borrowers of the Loan.

d) [2 points] The total value of the Securities associated with a Loan is at least as much as the Loan principle.

6. [6 points]



Express the following constraints using OCL, with respect to the above model.

a) [2 points] The origin of a FlightSegment in a schedule must be the same Airport as the destination of the previous FlightSegment in that schedule.

 b) [2 points] A flight's stopover time at each airport (the difference between arrival on a FlightSegment and departure on the following FlightSegment) must be at least 30 minutes. Assume that DateTime is based on a fixed time zone (e.g., GMT).

c) [2 points] All Airports that a Flight is scheduled to land at have sufficient runwayLength for the Airplane.

- 7. [45 points] (**Note:** Answer this question in the answer books provided.) In this question you are to design a software system to allow two players using different computers on the internet to play the game of "Othello", as described below. In your answer you may include any diagrams or text that you feel helps to clearly specify your design, but at a minimum you should include the following. (Points give the approximate weight that will be applied to each.)
 - a) [20 points] UML class diagram(s) for the system, including public operations and public attributes for all classes and all class associations.
 - b) [10 points] UML sequence diagram(s) illustrating the interactions involved in a player's turn.
 - c) [15 points] A CRC description of each class, containing:
 - 1. the class name,
 - 2. a brief description of its role in the system, and
 - 3. a list of its responsibilities and the other classes that it collaborates with in order to accomplish each responsibility.

Note that points will be awarded based on how well your design reflects the principles taught in this course.

Game Rules for "Othello"

The playing space consists of a 8 by 8 board of possible positions, which is presented to the players in a graphical display. At the start of the game the board is laid out as illustrated in Figure 1(a). Two players, randomly designated "White" and "Black", play the game by alternately taking turns selecting (by mouse click) an unmarked position in the game space on which to place a marker (a white disc for "White" or a black disk for "Black"). A marker can only be placed such that it becomes an endpoint of at least one straight line (horizontal, vertical or diagonal) terminated by another marker of the same colour and containing at least one marker of the opposite colour (i.e., a sandwich) as illustrated in Figure 1(b). For every such line formed by placing the marker, all of the opposite coloured markers in the sandwich are changed to the same colour as the newly laid marker (see Figure 1(c)). If a player cannot place a marker then she must skip a turn (pass). If a player can place a marker then she must do so. Figure 2 shows other sample moves. The game ends when neither player can place a marker. The winner is the player with the most markers of their colour on the board.

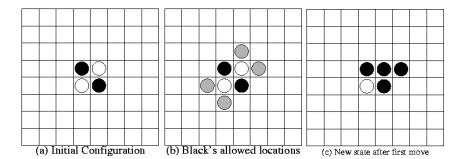


Figure 1: Game Layout

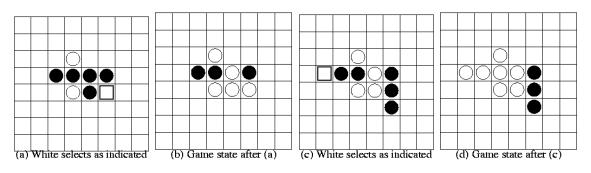


Figure 2: Sample Moves